



# LINER

Maxi | Top | TopX

Pricelist 2022/2023

### **Standard highlights**

#### STANDARD HIGHLIGHTS OF THE PHOENIX RV'S:

Modern furniture design with well-defined, straight lines and edges

Kitchen worktop in high-quality and elegant mineral granite

Table with solid wood edge and chrome trim

Furniture fronts and doors with chrome handles

Recessed energy-saving LED spotlights

LED reading lights with individual switches

Matt chrome light switches and sockets

Masterly-manufactured furnitures in front frame construction with aluminium profiles

Electric ventilator above the kitchen with thermostat

Hot water central heating ALDE with convectors in living area, bathroom and intermediate floor, with integrated night setback

Engine heat exchanger for heating and cold start

#### STANDARD HIGHLIGHTS OF THE LINER CLASS:

Pneumatic suspension on rear axle in all Liner models

Air conditioning in the driver's cab

Radio DAB+ in drivers cabine

Tinted panorama pane

Electrical powered blind on the panorama-front pane with PU isolation

Collateral tinted insulated glass sliding window (driver's cab) and double folding blind

Twin headlights and fog lights

Large 118 I fridge with super - \*\*\* - cooling

Even, stepless, insulated living area floor (MAN additionally with heated driver's cab floor)

Electrical adjustable and heated rear-view mirrors







Images partly with optional equipment.

### The unique assembly concept

#### STANDARD HIGHLIGHTS OF THE PHOENIX ASSEMBLING

Self-supporting, solid and anti-rotting sandwich-construction with PU-foam-isolation

Electronic controlled entrance-double-step tread with safety circuit

Homogenous and sturdy cabin, GRP-PU sandwich flooring, walls, roof and back made of Aluminium-PU-sandwich

Woodfree, sturdy comb false floor made of fibre-glass reinforced MonoPan

Large flaps for storage space and garage doors with 40 mm wall thickness and twice circular blanket

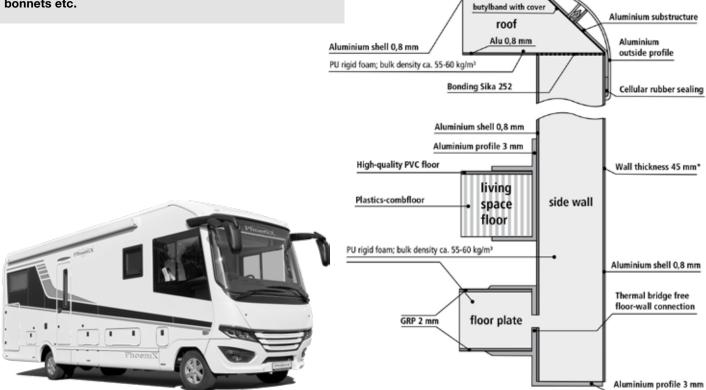
Lowered frame in reinforced version for vehicles with rear garage

Wide entrance door with window, with two point locking and remote control, false floor flaps, garage doors and entrance door with 1-key-system

Cellular rubber sealing



10 years density warranty on the assembly against external humidity entry with annual examination according to the PhoeniX warranty conditions, except parts from suppliers as flaps,sockets, doors, windows, bonnets etc.



Images partly with optional equipment.

### **PhoeniX TOP-quality**

#### TOP QUALITY AT THE PHOENIX BODYWORK

Construction from the outside to the inside, first the cabin, then the completion of the interior. This affords a considerably better maintainability and an optimal access to the components in case of repair.

Steadiness of a cube through the assembly of a 42 mm thick Alu-PU-Alu-back wall. Roof and back wall are cemented and rivetted with the side walls. This establishes the greatest possible safety for the passengers and a long-run density of the construction Homogenous and optimal insolation  $\rightarrow$  complete cabin with 40 mm PU-foam with best values of insolation

Back wall and wheel arches are made of the same insulating material as the side walls and the roof.

Excellent isolation – doesn't heat up that much in summer and needs less heating energy in winter.

#### **TOP-QUALITY IN PHOENIX FURNITURES:**

The furniture is built in complex front frame architecture with aluminium profiles.  $\rightarrow$  Accurate and close connection

First-class materials, handholds and fittings  $\rightarrow$  The furniture is solid, durable and rattle-free.

Modules of furniture built all of a piece  $\rightarrow$  Harmonious overall picture

#### TOP-QUALITY IN INSTALLATIONS:


Unique and perfect electrical installation in household quality → Best protection and high reliability, at any time well accessible.

Heating in the false floor with optimal placed motor heat exchanger  $\rightarrow$  Best heat efficiency and high effectiveness.

Assembly of components made by notable producers → That assures a durable and accurate function. The greatest possible convenience with well-engineered application ergonomics is the result of the optimal assembly of first-class components.



Standard details may vary with special floor plans and special models. Images partly with optional equipment.





### **PhoeniX** individual

#### INDIVIDUAL

Individualization - we build every PhoeniX for you according to your individual wishes.

We are the exclusive serial producer that also satisfies customer wishes in furniture construction.

Through the exclusive flexible component construction we have the ability to fulfil your individual special requests.

So that our furniture construction in technical TOP-quality meets your special requirements.

#### We offer you these options:

Design your vehicle with the PhoeniX components

Let us know your customer wishes

Let us help you realising your furnishing requirements

We are pleased to provide you an individual quotation

#### Examples:

Larger rear garage for rear suite models

We build longer beds for tall people

We build larger wardrobes for fashion-conscious people

We build individual rear garages for people who are enthusiastic with motorsports

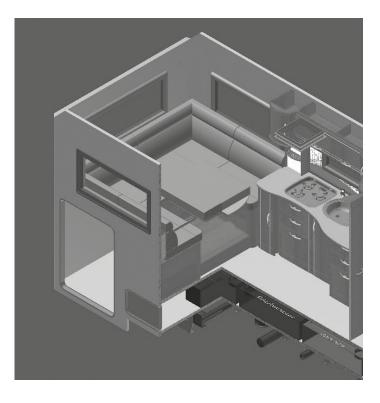
That way a PhoeniX motorhome gets your individual PhoeniX Liner

#### PHOENIX BATH-VERSION INDIVIDUAL

One size - three versions

For all BM-models: wellness bathroom, one size, three variants selectable

- 2 = Option: Bath with corner washbasin and lockable toilet
- 1 = Standard bath with open room and big washbasin
- 3 = Option: Bath with additional wardrobe



Standard details may vary with special floor plans and special models. Images partly with optional equipment.

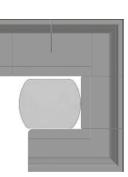
2





3





### **PhoeniX TOP-Liner on MAN TGL**



#### MAN TGL 8.220 EURO VI E

4,6 l, 4 cylinder common rail engine, 162 kW/220 HP,2 stage charging(2 turbo charger), torque of 850 Nm at 1.400 rpm

Liner 8300 BGS, 8300 L, 8300 QRSL Wheelbase: 4200 mm, gross vehicle weight: 8.8 t, optional 7.49 t

Liner 8800 BMB, 8800 BML, 8900 BM-MB Wheelbase: 4500 mm, gross vehicle weight: 8.8 t, optional 7.49 t

#### **TOP-LINER MAN TGL 8.220:**

6-speed transmission with rear-wheel drive Batteries in driver's compartment: 140 Ah (instead of 88 Ah) Tyres: 235/75 R 17,5; front axle: road, rear axle: M+S profile

Fuel tank: 180 l

Air suspension on rear axle

Reinforced shock absorbers

Reinforced front axle

#### STANDARD EQUIPMENT MAN TGL AND TGM:

28 V / 120 Ah / 3.360 W generator for charging the chassis-/ cabine-batteries while driving

2 sockets, driver's cab in the middle, 12 V and 24 V

Lockable AdBlue tank cap

Trailer load: up to 3,500 kg, depending on total towing weight and model

Anti-lock braking system (ABS)

Electrical heated, adjustable exterior mirror with additional wide angle mirror (fixed construction)

Control of the parking brake in the instrument panel, electronic parking brake

Differential lock on rear axle

Compressed air disc brakes on front/rear axle

Compressed air dryer, heated

Pocket ashtray in middle section of instrument panel, cigar lighter

Electronic immobilizer

ETA automatic circuit breakers instead of fusible cut-out



Standard details may vary with special floor plans and special models. Images partly with optional equipment.



### **PhoeniX TopX-Liner on MAN TGM**



#### STANDARD EQUIPMENT MAN TGL AND TGM:

Harmonization of brake pad wear in the towing vehicle

Air conditioning driver's cab

Fuel prefilter, with oil / water separator, heated with water sensor (mixing valve)

Steering oil tank with electrical measuring probe

Air compressor, 1 cylinder, 318 ccm, with economy system (only for TGL with 6-cylinder engine and for TGM)

Noise-emission certificate for Austria

Comfort shock-cushioning seats, adjustable in height and bent, with armrests and lumbar support

Reinforced engine braking

Wheel trims in stainless steel with chrome-rim look

Serial painting for MAN in color white, silver color painting available as an option

Seat heating for driver's and co-driver's seat

Stabilisers on front/rear axle

Cruise control

Adjustable steering wheel

Electric two-tone horn

#### MAN TGM 12.290 EURO VI E

6,9 l, 6 cylinder common rail engine, 213 kW/290 HP, 2 stage charging, 1.150 Nm

Liner 9000 BGS, 9000 BML Wheelbase: 4425 mm, gross vehicle weight 11990 kg, optional 15 t

Liner 9300 BMB, 9500 AS (Smart garage) Wheelbase: 4725 mm, gross vehicle weight 11990 kg, optional 15 t

Liner 9900 BML, 9900 BMA (Smart garage) Wheelbase: 5075 mm, gross vehicle weight 11990 kg, optional 15 t

Liner 10800 BMAC (Citroen C1 garage), 10800 BMAM (Mini Garage) Wheelbase: 5425 mm, gross vehicle weight 11990 kg, optional 15 t

#### **TOPX-LINER MAN TGM 12.290:**

6-cylinder four-stroke diesel in-line engine with 290 hp

2 Batteries in driver's compartment: 12 V 175 Ah

Tyres: 285/70 R 19.5, front axle: road, rear axle: M+S profile

Fuel tank: 220 I

Air suspension on front and rear axle





Standard details may vary with special floor plans and special models. Images partly with optional equipment.

### PhoeniX MaXi-Liner on Iveco Daily Euro VI E



#### IVECO DAILY 60 C 18 EURO VI E

TDI 3,0 l, 4 cylinder engine with 129 kW/176 HP, torque 430 Nm

Liner 7500 G Wheelbase: 4100 mm, gross vehicle weight: 6.0 t

Liner 7800 L, 7800 RSL Wheelbase: 4350 mm, gross vehicle weight: 6.0 t

#### IVECO DAILY 65 C 18 EURO VI E

TDI 3,0 l, 4 cylinder engine with 129 kW/176 HP, torque 430 Nm  $\,$ 

Liner 8100 RSL, 8300 QRSL, 8300 BML, 8300 BGS, 8500 MB Wheelbase: 4750 mm, gross vehicle weight: 6.5 t

Liner 8800 BML, 8900 BM-MB Wheelbase: 5100 mm, gross vehicle weight: 6.5 t

#### IVECO DAILY 72 C 18 EURO VI E

TDI 3,0 I, 4 cylinder engine with 129 kW/176 HP, torque 430 Nm

Liner 9200 AS (Smart garage) Wheelbase: 5100 mm, gross vehicle weight 7.2 t

### STANDARD EQUIPMENT IVECO DAILY 60, 65, 72 C:

6-speed-transmission with rear drive, optional converter transmission

Trailer load: up to 3,500 kg, depending on total towing weight and model

Anti-lock braking system (ABS)

Traction control system (TCS)

Electrical heated, adjustable exterior mirror with additional wide angle mirror (fixed construction)

Tyres: 225/75 R 16

Common-rail direct injection

Electronic immobilizer

ISRI-comfort-seats for driver and passenger, adjustable in height, lenght and bent, rotating, with armrests



Standard details may vary with special floor plans and special models. Images partly with optional equipment.



### PhoeniX Top-Liner on Iveco Daily Euro VI E



### STANDARD EQUIPMENT IVECO DAILY 60, 65, 72 C:

Automatic air conditioning

Fuel tank 90 I, Fuel filter heating

Ladder frame

Rear axle liner with air suspension and function lift and lower

Engine with variable turbocharger

Disc brakes on front/rear axle

Stabilisers on front/rear axle

Cruise control

Urea tank 20 I

Reinforced eco-smart-alternator with 2640 W (12 V x 220 A)

Reinforced shock absorbers

Twin tyres on rear axle

#### IVECO DAILY 72 C 18 EURO VI E

TDI 3,0 I, 4 cylinder engine with 129 kW/176 HP, torque 430 Nm

Liner 8600 BMQRSL, 8800 BMB, 8800 BML, 8900 BM-MB, 9000 BML Wheelbase: 5100 mm, gross vehicle weight 7.2 t

#### **TOP-LINER IVECO DAILY**

New TOP-Liner design

Gross vehicle weight 7,2 t

Top-Liner width 2.45 m

Clear height inside 2.13 m





Standard details may vary with special floor plans and special models. Images partly with optional equipment.



#### ASSEMBLY

Lowered frame in reinforced construction at vehicles with rear drive

Exterior light 12 V with safety switching (automatic switch off at engine start)

Wide entrance door with window, with two point locking and remote control

Double-floor design, height of double floor: 38.5 cm, heated storage rooms, accessible via outside flaps sideways

Double-glazed and tinted acrylic flipper-/sliding window Seitz D-Lux with comb-combination-blind in the living area

Twin headlights and fog lights

Chassis cover with integrated fuel door at the diesel tank

Electrical powered blind on the panorama-front pane with PU isolation

Electronic controlled double-tread with safety switching (automatic draw-in at engine start and closed entrance door), additional control lamp on the dashboard

Front moulding made of seamless, dimensionally stable GRP

Rear garage/garage door, size depending on model

Extendable rear bumper bar, resilient up to 150 kg, main carrier-system for bikes and motorbikes (except A models)

Rear wall made of dimensionally stable GRP attached on the Alu-PU-foam-sandwich-panel

Woodfree, sturdy comb-false floor made of fibreglassreinforced MonoPan panels

Liner models with cargarage with additional height in the back

Modern motorhome styling with bus mirrors

Tinted panorama front pane

PU-foam isolation, 40 mm, with a high bulk density for best insulation value and absolutely no absorption of humidity

Side skirts made of GRP, optional foldable upwards


Lateral hard glass-sliding windows (driver's cab) in insulating glazing, tinted

Self-supporting, high-tensile and anti-rotting sandwich-design

Lower floor made of anti-rotting GRP-sandwich-panels

Vehicle color Liner coachwork in white, sills and rear bumper in white, front bumper and wheel arches in white, mirrors in black

Top-Liner Daily and Top-/TopX-Liner MAN: Strap-securing system for large storage compartment, completely installed with straps





Standard details may vary with special floor plans and special models. Images partly with optional equipment.



#### INTERIOR

Furniture decor in Erbachahorn

Ceiling canopies with integrated LED room light

LED-light concept with room- and individual light

#### LIVING AREA

Wardrobe in full ceiling-height with inside mirror and lighting

Cushion in fabrics or Microfibre Denver

Spatial separation between sleeping and living area through a sliding door (depends on the floor plan)

Panorama roof-light (HEKI 3) above seating area

High-quality, ergonomically designed luxury cushion

Carpet chained for drivers cab and living area, removable

Walls and ceiling covered with breathable lining material

Living space table with massive wood edge and chrome strip

Cover of bench on passenger's side with incumbent cushion, foldable upwards

Kitchen worktop in mineral granite marble with stainless steel basin with cover fixed at the bottom

Bathroom with sophisticated mirror installation

PVC flooring with decor "Royal Oak"

Even, continuous, constant living space floor up to the dashboard

lveco Daily: manual height adjustment of the driver's and passenger's seat

L-shaped bench on driver's side with height adjustable 3-point-belt system in driving direction

MAN: pneumatic stroke adjustment of the driver's and passenger's seat with arrestor in raised position

Dashboard-mounted radio incl. 4 loudspeakers





Standard details may vary with special floor plans and special models. Images partly with optional equipment.





#### SLEEPING AREA

Homely light through single switching of the LED-reading lamps

Spacious storage shelf for reading material and night utensil

#### **KITCHEN**

Double-glazed, tinted flipper window Seitz D-Lux and comb-combination-blind

Rear wall in the kitchen with mineral granite

Large storage lockers with removable bottom

Kitchen worktop made of high-quality mineral granite with calm and elegant decoration

Compressor fridge 118 l incl. 17 l \*\*\* freezer, energy efficiency class A plus, 12 V-mode (power consumption ca. 280 W/24 h at ambient temperature of  $32^{\circ}$ C)

INTERA – the innovative mattress-cover fabric together with Viscoline, the visco-elastic foam material, establish ideal conditions for a recreative sleep

Several drawers with metal separators, cutlery drawer, bin (depends on the model)

Thermostat-controlled roof exhauster (exhaust air/inlet air switchable) above kitchen

Stainless-steel sink with chromed one-handle-householdmixer tap

Spinflo-gas stove, with three burners, combustive automatic, glass cover and splash guard



Standard details may vary with special floor plans and special models. Images partly with optional equipment.

#### BATHROOM

	230 V socket
	Shelf for shower utensil with chrome rail and removable towel rack
	Arrangeable roof exhauster with combination blind in the shower, at B-models in the bathroom
	Bathroom in decor "Erbachahorn" with matching wall decoration
shower, at B-m Bathroom in de decoration	Bath door with massive, rounded metal handle and lock

Lighting with several LED spot lamps

Double-glazed, tinted bathroom window, Seitz D-Lux and comb-combination-blind

Corner rack in bathroom with Mineralgranit

One-handle-houshold-mixer tap on the basin

Integral toilet with flush (Thetford) with removable cassette

Large washbasin floor unit

Separate shower cubicle made of sanitary-acryl with acryl glass door

Mirror cabinet and open racks with chrome rail

Splash water protected lighting in the shower

Toilet paper holder, liquid soap dispenser, towel hook, towel rail, toilet brush and bathrobe hook

Towel radiator with control dial

Washstand in high-strength granite solid surface with seamless moulded-in washbasin, Top-/TopX-class washstand in mineral granit

Mirror on bath door

#### ADDITIONAL BATHROOM EQUIPMENT IN B-MODELS:

Bathroom washbasin made of granite solid surface with washbasin floor unit and drawers

mirror cabinet

round shower with acryl-glass door



Standard details may vary with special floor plans and special models. Images partly with optional equipment.



#### ELECTRICITY

1 x 210 Ah gel battery with 30 A charger (lveco Daily)

2 x 210 Ah gel battery with 60 A charger MAN

230 V FI earth leakage circuit breaker

Automatic charging of 12 V/24 V starter battery from 230 V external power source

Automatic charging of auxiliary battery while driving

Digital control panel with percental display of water/waste water-capacities, display of the current power consumption and display of the available energy reserves in percent

Automatic charging with electronic control and temperature monitoring

Living and sleeping room with energy-saving LED-lighting, LED-reading lamps separately switchable



Standard details may vary with special floor plans and special models. Images partly with optional equipment.

#### WATER, HEATING AND GAS INSTALLATION

Waste water drain hose with bayonet connector (storage outside of vehicle)

Automatic and electronic controlled water heating system

Automatic, central pressure water pump

Fresh water and waste water-tank in heated false floor, each with a capacity of ca. 230 l

Engine heat exchanger for hot water heating and circulation pump for engine pre-heater

Hot water central heating ALDE with convectors in living area, bathroom and intermediate floor, with integrated night setback

Additonal electric heating cartridges 230 V, max. 3000 Watt

Front pane ventilation with defroster

MAN: Additional Eberspächer hot-water heating with time switch and heating air-outlet on the front shield

Gas bottle compartment for 2 x 11 kg gas bottles

Comfort Duomatic L Plus with remote indication and control knob for determing the operating bottle, with IceEx and crash sensor





Standard details may vary with special floor plans and special models. Images partly with optional equipment.





|--|--|--|--|--|--|--|--|

-

MaXi-Liner Iveco Daily	60 C 18 7500 G	60 C 18 7800 L	60 C 18 7800 RSL	65 C 18 8100 RSL	65 C 18 8300 QRSL****)	65 C 18 8300 BML
Wheelbase	4.100	4.350	4.350	4.750	4.750	4.750
Length	7.650	7.950	7.950	8.250	8.450	8.450
Width	2.350	2.350	2.350	2.350	2.350	2.350
Height 1)	3.340	3.340	3.340	3.340	3.340	3.340
Maximum total weight	6.000	6.000	6.000	6.500	6.500	6.500
Kerb weight *)	4.900	5.000	5.000	5.060	5.100	5.100
Payload **)	1.100	1.000	1.000	1.440	1.400	1.400
Three-point safety belts/lap straps <sup>2)</sup>	4	4	4	4	4	4
Number of berths	2-5	2-5	3-4	3-4	3-4	2-5
Seating area <sup>2)</sup>	2.200 x 1.550	2.200 x 1.450	2.200 x 1.760	2.200 x 1.760	2.200 x 2.300	2.200 x 1.500
Refrigerator <sup>3)</sup>	118	118	118	118	118	118
Front bed or over cab area bed	optional	optional	2 x 2.000 x 820	2 x 2.000 x 820	2 x 2.000 x 820	optional
Rear bed	2.000 x 1.500	2 x 2.000 x 820	-	-	-	2 x 2.000 x 820
Large storage compartment (WxHxL)***)	1.500 x 1.350 x 2.200	1.500 x 1.350 x 2.200	930 x 1.200 x 2.200	930 x 1.200 x 2.200	930 x 1.200 x 2.200	1.500 x 1.350 x 2.200
Door to large storage compartment on right front-passenger side (WxH)	1.300 x 1.300	1.300 x 1.300	900 x 1.300	900 x 1.300	900 x 1.300	1.300 x 1.300
Door to large storage compartment on left driver's side (WxH)	900 x 700	900 x 700	650 x 650	650 x 650	650 x 650	900 x 700
Price model 2023 incl. 19 % tax	257.600,-	261.200,-	261.200,-	264.900,-	270.400,-	272.800,-

\*) Weights and payload according to regulation (EU) Nr. 1230/2012 in standard equipment incl. driver, diesel fuel, fresh water and gas, power cable, without accessories

\*\*) Payload in this catalogue is the difference between total mass and mass in ready to start condition.
 \*\*\*) At measures of garage restrictions foundet from back-lowering, covers, safety frame or something else is possible.
 \*\*\*\*) Q-models only in combination with stylX-luxury

1) Height measured with HEKI skylight, without optional equipment.

2) Additional persons admission on request.

3) Fridge 118 I or 195 I possible for an additional charge and depends on the model.

### IVECO

|--|











MaXi-Liner Iveco Daily	65 C 18 8300 BGS	65 C 18 8500 MB	65 C 18 8800 BML	65 C 18 8900 BM-MB	72 C 18 9200 AS
Wheelbase	4.750	4.750	5.100	5.100	5.100
Length	8.450	8.650	8.950	9.050	9.350
Width	2.350	2.350	2.350	2.350	2.350
Height 1)	3.340	3.340	3.340	3.340	3.470
Maximum total weight	6.500	6.500	6.500	6.500	7.200
Kerb weight *)	5.100	5.150	5.400	5.440	5.720
Payload **)	1.400	1.350	1.100	1.060	1.480
Three-point safety belts/lap straps 2)	4	4	4	4	4
Number of berths	2-5	2-5	2-5	2-5	2-5
Seating area <sup>2)</sup>	2.200 x 1.500	2.200 x 1.500	2.200 x 1.500	2.200 x 1.500	2.200 x 1.550
Refrigerator <sup>3)</sup>	118	118	118	118	118
Front bed or over cab area bed	optional	optional	optional	optional	optional
Rear bed	1.950 X 1.500	2.000 x 1.500	2 x 2.000 x 820	2.000 x 1.500	2.000 x 1.500
Large storage compartment (WxHxL)***)	1.500 x 1.350 x 2.200	Smart-Garage			
Door to large storage compartment on right front-passenger side (WxH)	1.300 x 1.300	1.300 x 1.300	1.300 x 1.300	1.300 x 1.300	900 x 1.300
Door to large storage compartment on left driver's side (WxH)	900 x 700	900 x 700	900 x 700	900 x 700	900 x 1300
Price model 2023 incl. 19 % tax	272.800,-	272.200,-	280.000,-	281.300,-	307.900,-

\*) Weights and payload according to regulation (EU) Nr. 1230/2012 in standard equipment incl. driver, diesel fuel, fresh water and gas, power cable, without accessories

\*\*) Payload in this catalogue is the difference between total mass and mass in ready to start condition.
 \*\*\*) At measures of garage restrictions foundet from back-lowering, covers, safety frame or something else is possible.
 \*\*\*\*) Q-models only in combination with stylX-luxury

1) Height measured with HEKI skylight, without optional equipment.

2) Additional persons admission on request.


3) Fridge 118 I or 195 I possible for an additional charge and depends on the model.


### IVECO













Top-Liner Iveco Daily	72 C 18 8600 BMQRSL****)	72 C 18 8800 BMB	72 C 18 8800 BML	72 C 18 8900 BM-MB	72 C 18 9000 BML
Wheelbase	5.100	5.100	5.100	5.100	5.100
Length	8.750	8.950	8.950	9.050	9.150
Width	2.450	2.450	2.450	2.450	2.450
Height 1)	3.470	3.470	3.470	3.470	3.470
Maximum total weight	7.200	7.200	7.200	7.200	7.200
Kerb weight *)	5.440	5.500	5.500	5.540	5.580
Payload **)	1.760	1.700	1.700	1.660	1.620
Three-point safety belts/lap straps 2)	4	4	4	4	4
Number of berths	3-4	2-5	2-5	2-5	2-5
Seating area <sup>2)</sup>	2.300 x 2.300	2.300 x 1.550	2.300 x 1.500	2.300 x 1.500	2.300 x 1.500
Refrigerator <sup>3)</sup>	118	118	118	118	118
Front bed or over cab area bed	2 x 2.000 x 820	optional	optional	optional	optional
Rear bed	-	2.000 x 1.500	2 x 2.000 x 820	2.000 x 1.500	2 x 2.000 x 820
Large storage compartment (WxHxL)***)	930 x 1.200 x 2.300	1.500 x 1.350 x 2.300	1.500 x 1.350 x 2.300	1.500 x 1.350 x 2.300	1.500 x 1.350 x 2.300
Door to large storage compartment on right front-passenger side (WxH)	900 x 1.300	1.300 x 1.300	1.300 x 1.300	1.300 x 1.300	1.300 x 1.300
Door to large storage compartment on left driver's side (WxH)	900 x 700	900 x 700	900 x 700	900 x 700	900 x 700
Price model 2023 incl. 19 % tax	291.000,-	291.000,-	291.000,-	292.200,-	293.300,-

\*) Weights and payload according to regulation (EU) Nr. 1230/2012 in standard equipment incl. driver, diesel fuel, fresh water and gas, power cable, without accessories

\*\*) Payload in this catalogue is the difference between total mass and mass in ready to start condition.
 \*\*\*) At measures of garage restrictions foundet from back-lowering, covers, safety frame or something else is possible.
 \*\*\*\*) Q-models only in combination with stylX-luxury

1) Height measured with HEKI skylight, without optional equipment.

2) Additional persons admission on request.

3) Fridge 118 I or 195 I possible for an additional charge and depends on the model.

Top

Whe Leng Wid

Heig Max Kerk Payl Thre Num Sea Refr Fror

Rea


Larg


Doo right Doo left ( Pric











o-Liner MAN TGL	8.220 8300 BGS	8.220 8300 L	8.220 8300 QRSL****)	8.220 8800 BMB	8.220 8800 BML	8.220 8900 BM-MB
neelbase	4.200	4.200	4.200	4.500	4.500	4.500
ngth	8.450	8.450	8.450	8.950	8.950	9.050
dth	2.450	2.450	2.450	2.450	2.450	2.450
ight 1)	3.480	3.480	3.480	3.480	3.480	3.480
ximum total weight	8.800	8.800	8.800	8.800	8.800	8.800
rb weight *)	6.830	6.830	6.830	6.940	6.940	6.960
yload **)	1.970	1.970	1.970	1.860	1.860	1.840
ree-point safety belts/lap straps 2)	4	4	4	4	4	4
mber of berths	2-5	2-5	3-4	2-5	2-5	2-5
ating area 2)	2.300 x 1.500	2.300 x 1.500	2.300 x 2.300	2.300 x 1.500	2.300 x 1.500	2.300 x 1.500
frigerator <sup>3)</sup>	118	118	118	118	118	118
ont bed or over cab area bed	optional	optional	2 x 2.000 x 820	optional	optional	optional
ar bed	2.000 x 1.600	2 x 2.000 x 820	-	2.000 x 1.500	2 x 2.000 x 820	2.000 x 1.500
rge storage compartment (WxHxL)***)	1.500 x 1.350 x 1.750/2.300	1.500 x 1.350 x 2.300	930 x 1.200 x 2.300	1.500 x 1.350 x 2.300	1.500 x 1.350 x 2.300	1.500 x 1.350 x 2.300
or to large storage compartment on ht front-passenger side (WxH)	1.300 x 1.300	1.300 x 1.300	900 x 1.300	1.300 x 1.300	1.300 x 1.300	1.300 x 1.300
or to large storage compartment on : driver's side (WxH)	900 x 700	900 x 700	900 x 700	900 x 700	900 x 700	900 x 700
ce model 2023 incl. 19 % tax	362.400,-	357.600,-	360.100,-	372.800,-	372.800,-	374.000,-

\*) Weights and payload according to regulation (EU) Nr. 1230/2012 in standard equipment incl. driver, diesel fuel, fresh water and gas, power cable, without accessories

\*\*) Payload in this catalogue is the difference between total mass and mass in ready to start condition.
\*\*\*) At measures of garage restrictions foundet from back-lowering, covers, safety frame or something else is possible.

\*\*\*\*) Q-models only in combination with stylX-luxury 1) Height measured with HEKI skylight, without optional equipment.

2) Additional persons admission on request.


3) Fridge 118 I or 195 I possible for an additional charge and depends on the model.














TopX-Liner MAN TGM	12.290 9000 BGS	12.290 9000 BML	12.290 9300 BMB	12.290 9900 BML
Wheelbase	4.425	4.425	4.725	5.075
Length	9.150	9.150	9.450	10.050
Width	2.500	2.500	2.500	2.500
Height 1)	3.620	3.620	3.620	3.620
Maximum total weight	11.990	11.990	11.990	11.990
Kerb weight *)	8.120	8.120	8.240	8.480
Payload **)	3.870	3.870	3.750	3.510
Three-point safety belts/lap straps <sup>2)</sup>	4	4	4	4
Number of berths	2-5	2-5	2-5	2-5
Seating area 2)	2.300 x 1.700	2.300 x 1.500	2.300 x 2.050	2.300 x 1.700
Refrigerator <sup>3)</sup>	118	118	118	118
Front bed or over cab area bed	optional	optional	optional	optional
Rear bed	2.000 x 1.600	2 x 2.000 x 820	2.000 x 1.600	2 x 2.000 x 820
Large storage compartment (WxHxL)***)	1.500 x 1.350 x 1.750/2.300	1.500 x 1.350 x 2.300	1.500 x 1.350 x 2.300	1.500 x 1.350 x 2.300
Door to large storage compartment on right front-passenger side (WxH)	1.300 x 1.300	1.300 x 1.300	1.300 x 1.300	1.300 x 1.300
Door to large storage compartment on left driver's side (WxH)	900 x 700	900 x 700	900 x 700	900 x 700
Price model 2023 incl. 19 % tax	413.400,-	413.400,-	417.000,-	425.500,-

\*) Weights and payload according to regulation (EU) Nr. 1230/2012 in standard equipment incl. driver, diesel fuel, fresh water and gas, power cable, without accessories

\*\*) Payload in this catalogue is the difference between total mass and mass in ready to start condition. \*\*\*) At measures of garage restrictions foundet from back-lowering, covers, safety frame or something else is possible. \*\*\*\*) Q-models only in combination with stylX-luxury

1) Height measured with HEKI skylight, without optional equipment.


2) Additional persons admission on request.

3) Fridge 118 I or 195 I possible for an additional charge and depends on the model.













TopX-Liner MAN TGM	12.290 9500 AS	12.290 9900 BMAS	12.290 10800 BMAC	12.290 10800 BMAM
Wheelbase	4.725	5.075	5.425	5.425
Length	9.650	10.050	10.950	10.950
Width	2.500	2.500	2.500	2.500
Height 1)	3.750	3.750	3.750	3.750
Maximum total weight	11.990	11.990	11.990	11.990
Kerb weight *)	8.280	8.480	8.760	8.760
Payload **)	3.710	3.510	3.230	3.230
Three-point safety belts/lap straps 2)	4	4	4	4
Number of berths	2-5	2-5	2-5	2-5
Seating area <sup>2)</sup>	2.300 x 1.550	2.300 x 1.650	2.300 x 2.000	2.300 x 1.400
Refrigerator <sup>3)</sup>	118	118	118	118
Front bed or over cab area bed	optional	optional	optional	optional
Rear bed	2.000 x 1.600	2.000 x 1.600	2.000 x 1.600	2.000 x 1.600
Large storage compartment (WxHxL)***)	Smart-Garage	Smart-Garage	Citroen C1	Mini-Garage
Door to large storage compartment on right front-passenger side (WxH)	900 x 1.300	900 x 1.300	900 x 1.300	900 x 1.300
Door to large storage compartment on left driver's side (WxH)	900 x 1.300	900 x 1.300	900 x 1.300	900 x 1.300
Price model 2023 incl. 19 % tax	432.100,-	451.500,-	478.100,-	478.100,-

\*) Weights and payload according to regulation (EU) Nr. 1230/2012 in standard equipment incl. driver, diesel fuel, fresh water and gas, power cable, without accessories

\*\*) Payload in this catalogue is the difference between total mass and mass in ready to start condition.
\*\*\*) At measures of garage restrictions foundet from back-lowering, covers, safety frame or something else is possible.

\*\*\*\*) Q-models only in combination with stylX-luxury 1) Height measured with HEKI skylight, without optional equipment.

2) Additional persons admission on request.

3) Fridge 118 I or 195 I possible for an additional charge and depends on the model.

The stated prices are for vehicles with standard equipment incl. the stated value added tax. The indications of measurements and weight are approxima-

te, variations in weight and measurements of +/-5 % are possible.



EUR incl.

Weight

#### CHASSIS IVECO DAILY

			19% VAT
26569	Removable steering wheel for MaXi-/Top-Liner Daily, only in combiination with driving safety package		2.300,-
26559	Set of aluminium rims lveco Daily silver with track extension front axle $225/65 \text{ R}$ 16 tires and wheel cover rear axle $225/75 \text{ R}$ 16 tires		3.510,-
130319	Trailer coupling for lveco Daily Liner completely installed for vehicles with GRP rear mask; with ball and 12V/13-pin	50	2.540,-
20107	Trailer connection socket 12V, 13-pin (refitting considerably higher priced)	2	270,-
26056	Chassis load Iveco Daily from 6,000 kg to 6,500 kg gross vehicle weight		1.640,-
26057	Chassis load Iveco Daily from 6,500 kg to 6,700 kg gross vehicle weight		680,-
26203	Chassis load Iveco Daily from 7,200 kg to 7,490 kg gross vehicle weight		2.620,-
150001	Commitment charge (incl. vehicle registration certificate, full diesel fuel tank, Add blue		770,-
26146	Chassis version 72 C 18 instead of 65 C 18	50	2.770,-
26567	Driving safety package consisting of: electric parking brake, emergency brake assistant (AEBS) + adaptive cruise control (ACC), active lane departure warning, ESP WITHOUT crosswind assistant, traction plus with hill descent aid, active tire control system, multi-function steering wheel in leather		10.450,-
26070	Diesel fuel tank 170 I for Iveco Daily	75	2.540,-
20072	Differential lock	10	1.560,-
26581	Spacing washer for 60/70 C rear-axle, each side 45 mm	10	1.150,-
131245	Double-DIN DAB+ radio Hi-Connect without navigation system, with TWIN rear view camera (color); incl. multi-function steering wheel	2	5.500,-
131246	Double-DIN DAB+ radio Hi-Connect with navigation system, with TWIN rear view camera (color); navigation for europe (europe, turkey, russia), incl. multi-function steering wheel	2	5.770,-
28096	Drivers- and co-drivers seat as air shock-cushioning seat "luxury-variant", cushions in drapery, (seat heating, wide arm-rest, lumbar vertebra support)		3.110,-
28099	Drivers- and co-drivers seat as air shock-cushioning seat "luxury-variant", cushions in leather, (seat heating, wide arm-rest, lumbar vertebra support, only with item number		3.110,-
28097	Chassis Iveco Daily Liner with full air suspension (front and rear axle)		6.850,-
26494	Steering wheel adjustable in height and grade		280,-
26188	Motor with 207 HP instead of 176 HP, only in combination of automatic-gear Hi-Matic		3.430,-
26286	Automatic converter transmission with 8 steps	20	6.850,-
26483	Wide-axle front axle for Top-Liner Daily 72 C (track width front axle + 200 mm)	35	10.470,-
20016	Two manual rear brackets for vehicles with GRP-rear mask	10	680,-





DELUX	E-PACKAGE IVECO DAILY	Weight	EUR incl. 19% VAT
26471	Deluxe-package lveco Daily (leather cushion) consisting of:		20.430,-
	Paintwork Liner coachwork in silver, sills and rear bumper in silver, front bumper and wheel arches in silver-gray, mirrors in black		
	Automatic converter transmission with 8 steps (possible for all motors)	20	
	Set of aluminium rims lveco Daily silver with track extension front axle and wheel cover rear axle		
	Cushion in very high-quality leather		
	Canopy for HEKI 3 with 4 LED spot lamps and dimmer	5	
26520	Deluxe-package lveco Daily (cushion Softtouch) consisting of:		17.150,-
	Paintwork Liner coachwork in silver, sills and rear bumper in silver, front bumper and wheel arches in silver-gray, mirrors in black		
	Automatic converter transmission with 8 steps (possible for all motors)	20	
	Set of aluminium rims lveco Daily silver with track extension front axle and wheel cover rear axle		
	Cushion in stuff		
	Canopy for HEKI 3 with 4 LED spot lamps and dimmer	5	





MAN TO	GL/TGM	Weight	EUR incl. 19% VAT
500738	Change of Speed from 89 km/h to 119 km/h		270,-
500057	MAN trailer coupling with ball, trailing load according to technical data (available up to model 10 600)	25	3.740,-
500058	Trailer connection socket 12V, 13-pin with 24/12 V voltage converter (refitting considerably higher priced) (available up to model 10 600)	5	2.110,-
500051	Automatic 12-speed manual transmission with automatic clutch for 6-cylinder motor (TGL/TGM)	15	5.440,-
500036	Battery master switch, manual starter battery		310,-
150061	Commitment charge (incl. vehicle registration certificate, full diesel fuel tank, Add-Blue-tank)		990,-
500038	Aluminium compressed-air reservoir	-5	1.100,-
500737	Driving safety and driving comfort package: Lane departure warning LDW, speed control ACC distance controlled, emergency brake assist EBA, cannot be switched off, emergence brake signal with warning flash activation automatic, instrument cluster professional 12.3 "", driving light switch, automatic, with lightsensor, high beam assistant, automatik windscreen wiper actuation with rain sensor (automatik wiper)		11.750,-
500596	Multi-function steering wheel in leather		2.220,-
500674	PhoeniX/MAN media-system navigation professional 12,3", DAB+, with navigation, incl. TWIN rear view camera (color)		6.840,-
500673	PhoeniX/MAN media-system advanced 7", DAB+, without navigation, incl. TWIN rear view camera (color)		5.500,-
500681	Foldable stroage table on codriver side	2	910,-
500683	Attention alert MAN Attention Guard plus tachograph, only in combiination with driving safety package		860,-
500689	Interior styling chrom		970,-
500083	Aluminium rims MAN 6,75 - 17,5 (1 package = 7 pieces)	-56	3.290,-
500486	Aluminium rims MAN Alcoa Dura Bright 6,75 - 17,5 (1 package = 7 pieces)	-56	5.230,-
500569	MAN EfficientRoll transmission function (not for 4-cylinder engine)		380,-







MAN TO	IAN TGL Weight		EUR incl. 19% VAT
500050	Automatic 6-speed manual transmission with automatic clutch for 220 HP, 4-cylinder motor (only TGL)	10	4.300,-
500189	Additional diesel fuel tank 180 I on drivers side incl. brackets, holders and connecting line (only for wheelbase 4.850 mm and larger)	175	2.870,-
500208	Digital axle load display (ALM) in the cab for air-sprung axles		1.150,-
500443	Air horn (amplified horn; actuated via horn button)		1.360,-
500813	Chassis reduction from 8.8 t to 7.49 t permissible gross weight (only possible with suitable weight balance)		1.740,-
500055	Chassis load from 8.8 t to 10 t gross vehicle weight (10.220)	140	7.020,-
500056	Chassis load from 10 t to 12 t gross vehicle weight (12.220)	210	7.110,-
500053	Chassis configuration MAN TGL 8.250: 6,9 I, 6-cylinder common-rail motor, 184 kW/250 HP, torque of 1000 Nm at 1,200 - 1,750 rpm, 9-speed manual transmission	385	7.550,-
500678	Chassis configuration 12.290 instead of 8.220		38.930,-

#### MAN TGM

500679	Chassis configuration 15.290 instead of 12.290		17.530,-
500626	Aluminium rims MAN Alcoa Dura Bright 19,5 x 8,25 (1 package = 7 pieces)	-56	8.800,-
500623	Diesel fuel tank 300 l instead of 220 l for MAN TGM	90	470,-
500756	Engine output 235 kW / 320 hp instead of 213 kW / 290 hp for MAN TGM with 15 t zGG (only in conjunction with chassis version 15.290)		4.930,-

Posibilities to save weight at MAN TGL:	
115   position or 115   as main tank instead of 230   fresh water	-115
Aluminium rims instead of steel rims	-56
LI-Power-Package (MAN) with 1 x 210 AH Lithium-Iron-Phosphate-battery instead of 2 x 210 AH gel battery	-97
LI-Power-Package (MAN) with 2 x 210 AH Lithium-Iron-Phosphate-battery instead of 2 x 210 AH gel battery	-74
3 person registration instead of 4 person registration	-85
2 person registration instead of 4 person registration	-170
Enclose the spare wheel loosely instead of permanently attached	-50







EUR incl.

Weight

#### DELUXE-PACKAGE MAN

			19% VAT
130577	Deluxe-package MAN leather cushion:	-56	19.020,-
	Paintwork Liner coachwork in silver, sills and rear bumper in silver, front bumper and wheel arches in silver-gray, mirrors in black		
	Automatic 6-speed manual transmission with automatic clutch for 220 HP, 4-cylinder motor		
	Aluminium rims MAN 6,75 - 17,5 (1 package = 7 pieces)		
	Cushion in very high-quality leather		
	Canopy for HEKI 3 with 4 LED spot lamps and dimmer		
500653	Deluxe-package MAN cushion stuff instead of cusion leather	-56	15.680,-
500676	Deluxe-package MAN cushion leather	-56	23.950,-
	Paintwork Liner coachwork in silver, sills and rear bumper in silver, front bumper and wheel arches in silver-gray, mirrors in black		
	Automatic 12-speed manual transmission with automatic clutch for 6-cylinder motor		
	Aluminium rims MAN Alcoa Dura Bright 19,5 x 8,25 (1 package = 7 pieces)		
	Cushion in very high-quality leather		
	Canopy for HEKI 3 with 4 LED spot lamps and dimmer		
500677	Deluxe-package MAN cushion stuff instead of cusion leather	-56	20.650,-



ASSEM	ASSEMBLY		EUR incl. 19% VAT
120992	Outside awning, 5.0 m, with integrated 230 V-motor and LED-Strip; colour grey	49	2.860,-
120850	Outside awning, 5.5 m, with integrated 230 V-motor and LED-Strip; colour grey	54	2.890,-
120813	Outside awning, 6.0 m, with integrated 230 V-motor and LED-Strip; colour grey	59	3.040,-
131181	D-Lux- window with glass (not all sizes)	20	6.190,-
130244	Garage door 130 x 130 cm (W x H) on driver's side instead of 90 x 70 cm (W x H)	10	500,-
130209	Garage door 90 x 130 cm (W x H) on driver's side instead of 90 x 70 cm (W x H)	8	430,-
130591	Set of lift brackets with 4 brackets for Iveco Daily, with automatic levelling	150	10.730,-
130698	Set of lift brackets with 4 brackets for MAN / lveco Eurocargo, with automatic levelling	150	11.140,-
150164	Additional Mini-HEKI without forced venting	6	240,-
131187	Panorama roof-light HEKI 3 instead of skylight for alcove- or rear bed	12	1.840,-
130329	Seitz-Midi-HEKI roof-light instead of skylight for alcove or rear bed	10	750,-



Installation of the above-mentioned accessoires will increase the weight of the unloaded production vehicle and decrease the possible payload. Images partly with optional equipment.

ASSEM	IBLY	Weight	EUR incl. 19% VAT
150143	Additional flare flap	2	540,-
130915	Blinds for front shield, manual operation from bottom up for MaXi-Liner	10	950,-
130896	Blinds for front shield, manual operation from bottom up for TOP-Liner	10	950,-
130715	Strap-securing system for large storage compartment, completely installed with straps	2	500,-
131156	Strap-securing system Airline for large storage compartment, with 5 tie rods and lashing material	10	1.560,-

#### PAINTWORK

130524	Paintwork Liner coachwork in silver, sills, rear bumper, front bumper and wheel arches in	12.640,-
	silver-gray, mirrors in black	



GAS - \	VATER	Weight	EUR incl. 19% VAT
130154	Additional cesspit (115 I)	12	750,-
150211	Flush connection via filler for cesspit (as at fresh water)	1	270,-
131141	Alde Flow	12	900,-
130026	Outside shower	2	390,-
130898	City outside water connection with pressure reducer (without Gardena-quick connector and hose)	2	460,-
120156	Separate ventilation for cesspit via roof	1	260,-
130171	Additional fresh-water tank (115 I)* incl. plug (no plug in RSL-models)	132	750,-
130129	Additional fresh-water tank (230 I)* incl. plug (no plug in RSL-models)	258	800,-
130025	Outside gas socket	1	260,-
130024	Gas baking oven luxury style (instead of crockery shelf) with grill, highisolating glassdoor	23	1.320,-
130488	Gas tank 90 I completely installed with E20 67R01 0404 permission additionally to standard installation for gas bottle	96	3.150,-
150137	Heating circuit in rear bed area, switchable with three-way valve and bypass	1	530,-
130103	Ceramic toilet with fixed tank (115 I)*	30	2.390,-
130185	Ceramic toilet with fixed tank (230 I)	40	2.680,-
131140	Ceramic toilet with bidet and fixed tank (230 I)	40	2.770,-
130060	Additional toilet ventilation (SOG) via roof (not for fixed-tank toilet)	1	490,-
130027	Second slide-in toilet cassette, with holder	5	280,-






\* Number and size of additional fresh water, waste water and lavatory tanks depends on the particular specification of the vehicle. Installation of the above-mentioned accessoires will increase the weight of the unloaded production vehicle and decrease the possible payload. Images partly with optional equipment.

ELECTI	RICITY - POWER SUPPLY	Weight	EUR incl. 19% VAT
131217	Electric-Power-Package (Iveco Daily) with additional 210 AH gel battery ( = $2 \times 210$ AH), with converter 12V/230V Sinus AC voltage, continuous output 3000 VA / 2400 W and remote control, plus 10 additional plug sockets (7 x 230 V, 3 x double USB)	90	5.110,-
131218	Electric-Power-Package (MAN) with additional 210 AH gel battery (= 3 x 210 AH), with converter 12V/230V Sinus AC voltage, continuous output 3000 VA / 2400 W and remote control, plus 10 additional plug sockets (7 x 230 V, 3 x double USB)	90	5.110,-
131284	LI-Power-Package (Iveco Daily) with 1 x 210 AH Lithium-Iron-Phosphate-battery instead of 1 x 210 AH gel battery, with converter 12 V/230 V Sinus AC voltage, continuous output 3000 VA / 2400 W and remote control, plus 10 additional plug sockets (7 x 230 V, 3 x double USB)	-27	9.350,-
131285	LI-Power-Package (Iveco Daily) with 2 x 210 AH Lithium-Iron-Phosphate-battery instead of 1 x 210 AH gel battery, with converter 12 V/230 V Sinus AC voltage, continuous output 3000 VA / 2400 W and remote control, plus 10 additional plug sockets (7 x 230 V, 3 x double USB)	-4	13.820,-
131286	LI-Power-Package (MAN) with 1 x 210 AH Lithium-Iron-Phosphate-battery instead of 2 x 210 AH gel battery, with converter 12 V/230 V Sinus AC voltage, continuous output 3000 VA / 2400 W and remote control, plus 10 additional plug sockets (7 x 230 V, 3 x double USB)	-97	8.760,-
131287	LI-Power-Package (MAN) with 2 x 210 AH Lithium-Iron-Phosphate-battery instead of 2 x 210 AH gel battery, with converter 12 V/230 V Sinus AC voltage, continuous output 3000 VA / 2400 W and remote control, plus 10 additional plug sockets (7 x 230 V, 3 x double USB)	-74	13.230,-
131288	LI-Power-Package (MAN) with 3 x 210 AH Lithium-Iron-Phosphate-battery instead of 2 x 210 AH gel battery, with converter 12 V/230 V Sinus AC voltage, continuous output 3000 VA / 2400 W and remote control, plus 10 additional plug sockets (7 x 230 V, 3 x double USB)	-51	17.700,-
131073	Converter with safety switching at generator installation		910,-
130247	Generator 2.6 KW, TEC 29, 4-stroke petrol-driven, with internal switch, 15-litre fuel tank , option converter only in combination with Art. 131073	78	6.850,-
130808	Solar plant 165 W incl. solar charge controller	20	2.140,-
130809	Solar plant 2 x 165 W incl. solar charge controller	38	3.620,-



\* Recommended accessories 1) recommendation solar plant 2) Please observe the battery capacity when using an inverter; sensitive loads may result in troubles. Installation of the above-mentioned accessoires will increase the weight of the unloaded production vehicle and decrease the possible payload. Images partly with optional equipment.

ELECTI	RICITY - INSTALLATION DEVICE	Weight	EUR incl. 19% VAT
131077	Alarm system completely with infrared-sensors in drivers cabine and reed contacts on doors and flaps of the false-floor	6	1.930,-
130297	Price supplement for 195-litre compressor-type refrigerator incl. 44-litre freezer compart- ment, instead of 140-litre type KT 210 - 5/3. Installation compatibility depends on model	10	560,-
130814	Roof air conditioning Aventa Comfort, cooling capacity 2.400 watt	34	2.890,-
130583	Dishwasher in kitchenette for 4 place settings, front decor in silver	20	1.610,-
120939	Induction cooker 2 flame (only in combination with electro- oder LI-power-package) instead of gas stove 3 flames	20	3.110,-
130737	Microwave without grill, 230 V-mode, installed in the wall cupboard above the kitchenette	8	1.590,-
130018	Additional roof-ventilator, with thermostat (standard in kitchen)	5	650,-
131249	Central vacuum-cleaning system with high throughput (950 W), 12 m flexible hose	3	1.410,-



\* Recommended accessories 1) recommendation solar plant 2) Please observe the battery capacity when using an inverter; sensitive loads may result in troubles. Installation of the above-mentioned accessoires will increase the weight of the unloaded production vehicle and decrease the possible payload. Images partly with optional equipment.

ELECT	RICITY - RADIO / NAVIGATION / SOUND / TV	Weight	EUR incl. 19% VAT
130833	Sound system consisting of radio for living area, amplifier, 4 integrated loudspeakers	2	1.650,-
131237	Full-automatic TWIN-TV/satellite unit Oyster V 85 with 24" TFT-tv (receiver integrated) in wall unit, electric lowerable, tv-preparation in sleeping room (12 V, antenna)	38	8.140,-
131238	Full-automatic TWIN-TV/satellite unit Oyster V 85 with 32" TFT-tv (receiver integrated) in tall wall unit, electric lowerable, tv-preparation in sleeping room (12 V, antenna)	38	8.270,-
131239	Full-automatic TWIN-TV/satellite unit Oyster V 85 with 24" TFT-tv (receiver integrated) in entrance area or at sideboard, tv-preparation in sleeping room (12 V, antenna)	38	7.480,-
131248	Full-automatic TWIN-TV/satellite unit Oyster V 85 with 32" TFT-tv (receiver integrated) in entrance area or at sideboard, tv-preparation in sleeping room (12 V, antenna)	38	7.600,-
131240	Full-automatic TWIN-TV/satellite unit Oyster V 85 with 24" TFT-tv (receiver integrated) in sideboard, manual extendable, tv-preparation in sleeping room (12 V, antenna)	38	7.750,-
131241	Full-automatic TWIN-TV/satellite unit Oyster V 85 with 32" TFT-tv (receiver integrated) in QRSL sideboard, electric extendable, tv-preparation in sleeping room (12 V, antenna)	38	8.270,-
131242	Cytrac DX instead of Oyster V85, this article only in combination with full-automatic TWIN-TV/satellite unit		
130963	TFT flat-screen TV (24") with integrated receiver, DVD-Player and CI-Slot (depending on model)	9	1.320,-
131118	TFT flat-screen TV (32") with integrated receiver, DVD-Player and CI-Slot	10	1.440,-



\* Recommended accessories 1) recommendation solar plant 2) Please observe the battery capacity when using an inverter; sensitive loads may result in troubles. Installation of the above-mentioned accessoires will increase the weight of the unloaded production vehicle and decrease the possible payload. Images partly with optional equipment.

STONE OAK AND



INTERI	OR DESIGN STYLX-LUXURY	Weight	EUR incl. 19% VAT
131226	StylX luxury marble (=bright) for standard models (= models with square shower)	50	7.580,-
131227	StylX luxury amber (=brown) for standard models (= models with square shower)	50	7.580,-
131228	StylX luxury cliff (=grey) for standard models (= models with sqare shower)	50	7.580,-
131229	StylX luxury marble (=bright) for B-models (= models with quadrant shower)	35	7.320,-
131230	StylX luxury amber (=brown) for B-models (= models with quadrant shower)	35	7.320,-
131231	StylX luxury cliff (=grey) elegance for B-models (= models with quadrant shower)	35	7.320,-
131232	StylX luxury marble (=bright) for TOP-/TopX-model MAN	25	7.060,-
131233	StylX luxury amber (=brown) for TOP-/TopX-model MAN	25	7.060,-
131234	StylX luxury cliff (= grey) for TOP-/TopX-model MAN	25	7.060,-



#### EUR incl. INTERIOR DESIGN STYLX-LUXURY Weight 19% VAT Choice of the fronts in combination with stylX-luxury: 131221 Fronts in Bergahorn highgloss 131222 Fronts in highgloss white Mineral granite for kitchen worktop, sink (stainless steel ground) with cover, kitchen rear wall - marble - amber - cliff Ceiling canopy in leather with integrated LED-light - colour bright Carpet chained, removable - colour grey-brown **Microfiber wallcovering** High-class and massive water-tap in bathroom and kitchen Make up mirror in bathroom with LED individual light Nightlight with LED-point-light

#### **OPTIONS IN COMBINATION WITH STYLX-LUXURY**

131180	Cabinet body decor "stone-oak" in combination with wall unit covers high gloss white or Bergahorn, only with stylX-luxury	2.070,-
131281	Cabinet body decor "tiberino-nut" in combination with wall unit covers high gloss white or Bergahorn, only with stylX-luxury	2.070,-



FURNITURE		Weight	EUR incl. 19% VAT
999	Realisation of customer preferences in furniture construction Price on request		
130869	Apothecary cabinet, room-high with 3 adjustable clip baskets	20	2.030,-
131190	Canopy for Heki 3 with 4 LED spot lamps and dimmer	4	670,-
130875	Canopy for Midi Heki with 4 LED spot lamps and dimmer	4	600,-
130876	Canopy for Mini Heki with 2 LED spot lamps	2	500,-
131154	Glass-fronted cabinet in the kitchen (for lowerable coffee-board)	5	390,-
120860	BM-bath with lockable toilet room	10	1.320,-
120849	BM-bath with wardrobe usable in full ceiling height with doors, clothes rail and lower shelf (width 400 mm)	10	1.320,-
130836	Half-light package: front and rear area and indirect illumination of lamps in corners	3	1.370,-
120993	Corner rack with open storage place		730,-
130832	Electrically lowerable coffee shelf inkl. Socket (230 V) and coffee maker, only with cabinet of glasses	2	680,-
131064	Glass-fronted cabinet with TFT section instead of wardrobe, with 2 matching shelves and 8 glasses	6	1.160,-
130908	Folding bed, size approx. 1200 x 2000 mm, for Iveco Daily	85	2.870,-



FURNITURE		Weight	EUR incl. 19% VAT
130907	Folding bed, size approx. 1200 x 2000 mm, for MAN	85	2.870,-
131004	Additional charge for extendible folding bed (width 1400 mm)	10	490,-
131157	Rear wall in kitchen with acrylglass, only in combination with stylX-luxury	3	500,-
121056	Wardrobe 400 cm wide and refrigerator tall cabinet and small sideboard instead of wardrobe 600 with fridge under the sideboard.	15	1.300,-
130644	LED light strip in glass cabinet (small), illumination in blue		100,-
131247	Table lowerable with table cushion for modification to a bed	10	560,-
120598	Sliding doors in opposite direction between bathroom and rear bed	20	1.440,-
120994	Special sideboard with 3 large drawers	30	1.840,-
130855	Drawer under the bench/in the socle of the RS-table	5	320,-
130636	"Bar" living-area variant model lveco Daily, single seat with 3-point safety belt and adjustable headrest, registered seat with TÜV approval	60	2.330,-
130635	"Bar" living-area variant model MAN, single seat with 3-point safety belt and adjustable headrest, registered seat with TÜV approval	60	2.330,-







Installation of the above-mentioned accessoires will increase the weight of the unloaded production vehicle and decrease the possible payload. Images partly with optional equipment.

#### **CUSHION / CURTAIN / ROLLER BLIND** Weight EUR incl. 19% VAT 130807 BICOLOR with leather/drapery-combination: upper and lower ridge in drapery, 3.010,back and seat in leather 130806 BICOLOR with leather/drapery-combination: upper and lower ridge in leather, 2.450,back and seat in drapery 130618 BICOLOR with leather cushion 210,-131155 390,-Wood-jalousie (price for each window) 260192 Cushion in very high-quality leather 4.470,-165597 Roman blinds 570.-165598 Roman blinds with continuos line 1.150,-Living area design leather (lveco Daily) consisting of dashboard partially painted 131271 1.500,two-tone, engine tunnel light leather-covered, dashboard adjustment and side panels (with map compartment and bottle holder) light leather-covered on the right and left, standard at MAN



Installation of the above-mentioned accessoires will increase the weight of the unloaded production vehicle and decrease the possible payload. Images partly with optional equipment.

### The fine print

Accessories and original parts for PhoeniX-motorhomes offered by Schell Fahrzeugbau GmbH have been specifically developed and tested. Any change of the factory-provided status not approved by Schell Fahzeugbau GmbH may lead to a spoiling of warranty, density warranty, driving and transport safety.

The indications of measurements and weight are approximate, variations in weight and measurements of +/-5% are possible. The stated weights and payload are calculated according to regulation (EU) Nr. 1230/2012 in standard equipment incl. driver, diesel fuel, fresh water, gas, power cable, without accessories and without passenger car. The water supply installation at least corresponds to state of the art 03/2009 (Directive 2002/72/EG)

The stated payload of PhoeniX-motor homes will decrease with the installation of accessories and optional equipment. The installation of extra equipment, additional water tanks and their charging may change the axle load. The loading of the vehicle and the compliance with the gross axle weight rating respectively the permissible maximum weight has to be checked and to be considered before driving. Special floor plans and special editions may vary from the weight specifications and technical data.

All prices for vehicles, optional equipment and accessories are valid until the next edition of this price list and are quoted in € included VAT. All prices are recommended retail prices ex works. The prices for optional equipment and accessories are only valid with factory-provided installation and duly disposal.

Reorders in a period of 12 weeks before the agreed delivery date require an agreement of the delivery possibilities.

Reorders within 12 weeks before the agreed delivery date may cause additional charges.

Technical changes, misprints and errors expected!

#### Driving licence C/CE for motor homes above 7,5 t

Nationwide there are many driving schools, where you can get a driving licence straightforward and quickly in weekly courses. Often they also offer holiday courses. The success rate of the passed tests is 94%.

#### **Driving licence class C**

With this licence you are allowed to drive motor homes (and lorries) above 7,5 t gross vehicle weight and a trailer up to 750 kg gross weight.

The training for the class C licence normally lasts one week at many driving schools. The course includes a theoretical and a practical part, each with a test. The theory rotates with the driving. The charges are ca.  $1.800 \in$  plus separate fees for public authorities.

#### **Driving licence class CE**

With this licence you are allowed to drive motor homes (and lorries) above 7,5 t gross vehicle weight and a trailer above 750 kg gross weight (up to 40 t gross vehicle mass). The training for the class CE licence normally also lasts one week, but there are made higher demands than in class C. The charges are ca.  $2.400 \in$  plus separate fees for public authorities.

#### You need the following documents:

- 1 passport photograph
- Ophthalmologic attestation
- Medical certificate
- First aid course (2 x 8 hours for lorries)

With these documents you apply for one of the above-named driving licences at your appropriate Driving Licence Agency. As soon as you have the documents back, you may pass the test.

Many driving schools will gladly arrange a nearby motor home-site or a hotel room.

The translation was carried out as well as possible, but if there is still a difference between the translated version and the original German version, only the German version is legally valid. No liability is accepted for linguistic errors in this context. The customer is asked to also consult the German version.



Schell Fahrzeugbau GmbH · PhoeniX-Reisemobile Sandweg 1 · 96132 Aschbach Tel. 0 95 55.92 29 - 0 · Fax 0 95 55.92 29 - 29 info@phoenix-reisemobile.de · www.phoenix-reisemobile.de